



powered adjustable height desktop



CONFIGURATIONS

Monitor arms sold separately.



FEATURES




STABILITY IS KEY

The all-metal construction gives you peace of mind that Emerge II will support your workstation's



REMOTE CONTROL
Easily control your Emerge II unit with the magnetic remote controller.



SINGLE, DUAL & TRIPLE MONITOR MOUNTS AVAILABLE

Customize your Emerge II unit with a single, dual (shown) or triple monitor mount (sold separately).



ADDITIONAL PORTS

Enjoy easy access to two additional power and USB ports on the back.



ROOM TO WORK

Emerge II provides plenty of room to handle all your daily tasks - it is perfect for laptop users as well!

AVAILABLE FINISHES



SPECIFICATIONS

Control	Magnetic Remote Control 3 Memory Heights	
Motor	Electric	
Surface Height Range	1.2" to 18.3"	
Surface Width	27.6"	
Surface Depths	15.6"	
Surface Weight Capacity	44 lbs.	
Speed	0.98 in/sec (25 mm/sec)	
Anti-Collision	Yes	
Unit Weight	40 lbs.	
Supported Monitor Type	VESA compatible monitor	
Monitor Size Limit	Up to one 10"-24" 16:9 monitor (single) Up to two 17"-24" 16:9 monitors (dual) Up to three 17"-24" 16:9 monitors (triple)	
Monitor Weight Limit	Up to 11 lbs. (single) Up to 8.8 lbs. per monitor (dual) Up to 8.8 lbs. per monitor (triple)	
Monitor Arm Unit Limit	2.2 lbs. (single)5.0 lbs. per monitor (dual)8.8 lbs. per monitor (triple)	



PRICING



SKU	DESCRIPTION	LIST
E-DOC-II	Powered Adjustable Height Desktop	\$1,325
E-DOC-S	Single Monitor add-on Accessory	\$109
E-DOC-D	Dual Monitor add-on Accessory	\$279
E-DOC-T	Triple Monitor add-on Accessory	\$449
E-DOC-II-REMOTE	Replacement Emerge II remote control	\$99

 $\ensuremath{\text{NOTE}}$ Monitor arms are an add-on and must be purchased in addition to E-DOC-II.

